TKZP

Basic specifications

| 300 *1 |
|--------------------------------|
| |
| -40 to 80 |
| |
| Engineering plastic (black) |
| r |
| Engineering plastic (white) |
| Specified number of links |
| |

Notes: ★1. 150 m/min for support roller arrangement.

- 2. Contact a Tsubaki representative
- regarding maximum acceleration. 3. Cannot be used in acidic or alkaline environments.

(1) Opening options

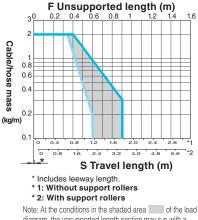
Outside openable stay

TKR15H22 - (1) W (2) R (3)

Model number

30

Load diagram



Vote: A the Conductors in the shaded area and on the load diagram, the unsupported length section may run with a sag. This may cause interference between the cable carrier and equipment depending on the installation conditions. Contact a Tsubaki representative for further information.

(4) L

(4) Number of links

(5)

(5) Fixed end

FO

FL

Notes: 1. Moving end and fixed end brackets are common parts. 2. Dividers are delivered uninstalled. 3. Brackets are delivered installed.


(6)

(6) Moving end

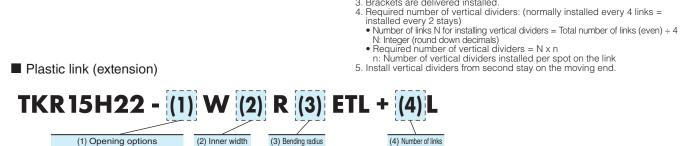
MI

МО

Calculating no. of links



* Set the leeway length K to 23 mm or greater for support roller arrangement Set the installation distance of support rollers to 350 mm or less.



(3) Bending radius

40

50

75

40 50 75

(2) Inner width

20

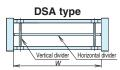
40

60

| (1) Opening options | | (2) Inner width | (3) |
|---------------------|-----------------------|-----------------|-----|
| 30 | Outside openable stay | 20 | |
| | | 40 | |
| | | 60 | |

Divider

| Туре | Model number | Part | Unit |
|------------------------|---|---------------------------------|---------|
| (1) Vertical divider | TKR15H22-ST | 1 vertical divider | K (pcs) |
| (2) Horizontal divider | TKR15H22-HS (Dimension W) W = 20/40/60 |) 1 horizontal divider K (pc | |
| (For DSA type) | W=20/40/60 | T HOHZOHIAI UIVIDEL K (po | r (pcs) |



Note: 2 or more vertical dividers are required

Vertical divider

| Marshall an unstance | E a una la la completa una statua male au | |
|-------------------------------|---|--|
| Model number | For cable carrier model number | |
| TKR15H22-ST | TKR15H22-30₩■■R■■ | |
| Horizontal divider | | |
| | | |
| Model number | For cable carrier model number | |
| Model number TKR15H22-HS20 | For cable carrier model number TKR15H22-30W20R== | |
| | | |

Bracket

| Model number | For cable carrier model number | | | |
|---|--------------------------------|--|--|--|
| TKR15H22W20-MO | | | | |
| TKR15H22W20-MI | TKR15H22-30W20R■■ | | | |
| TKR15H22W20-FO | | | | |
| TKR15H22W20-FI | - | | | |
| TKR15H22W40-MO | | | | |
| TKR15H22W40-MI | TKR15H22-30W40R== | | | |
| TKR15H22W40-FO | - IKKISH22-300040K== | | | |
| TKR15H22W40-FI | | | | |
| TKR15H22W60-MO | | | | |
| TKR15H22W60-MI | TKR15H22-30W60R■■ | | | |
| TKR15H22W60-FO | | | | |
| TKR15H22W60-FI | | | | |
| — Adding additional links — | | | | |
| Ordering When ordering, be sure that the plastic link (extension) model number is for an even number of links. Delivery (1) (0), and (0) below on a delivered unional field in the following excertision | | | | |

The force of the place of

2: **TKR15H22-30W20R40ETL+10L 2H** 10 links × 2 sets (1) Outer links: 8 (2) Inner links: 10 (3) Stays: 10

See page 147 for product mass