

TECHNICAL DATA SHEET

LPI® Signal & Data Protectors - DD Range



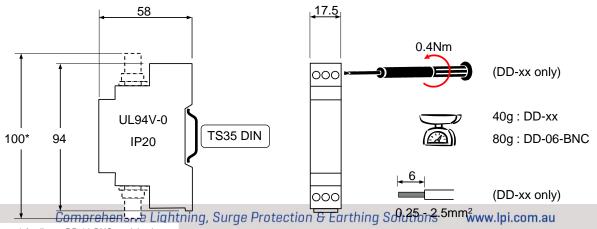
Technical Data

Features

- High performance, low voltage surge protector
- Suitable for protection of data, signal and telecommunication pairs
- 3-stage protection ensures lowest let-through voltage to protected equipment
- · Protects loads of up to 2 A
- High impulse discharge current rating 20 kA, 8/20 μs
- Provides protection in both common and differential modes
- TS35 DIN rail mounting
- Suitable for fire alarm panels, RS232/485, process control signals, telephone lines and security networks

Ordering Code		* DD-06	* DD-06-BNC	* DD-12	* DD-24	* DD-48	* DD-1T
Nominal Operating Voltage	U _N	6 V	6 V	12 V	24 V	48 V	Telephone
Max. Continuous Operating Voltage	Uc	6.6 V _{DC} 4.7 V _{RMS}	6.6 V _{DC}	15.6 V _{DC} 11.0 V _{RMS}	29 V _{DC} 20 V _{RMS}	62 V _{DC} 44 V _{RMS}	190 V _{DC}
Surge Current rating (8/20 µs)	I _{MAX}	20 kA					
Response Tome	Tr	<5 ms					
Operating Current (DC or RMS)	IL	2 A			150 mA		
Voltage Protection Level @ 3 kA, 8/20µs	U _P	16 V	16 V	28 V	60 V	120 V	240 V
Loop Resistance		< 0.1 Ω 6.6 9			6.6 Ω		
Bandwidth		5 MHz 1 MHz				1 MHz	
Protection Modes		Line-Line & Line-Ground					
Operating Temperature		-40°C to 60°C					
Customised options available on request Warranty		5 Years – Contact LPI for full warranty details					

^{*} PRODUCT ORDER CODE: Please add '-BOX' to the product code for supply in boxes of 10 units per box. Example: DD-xx-BOX or DD-xx-BNC-BOX where xx denotes the voltage.



*Applies to DD-06-BNC model only Commercial in Confidence Document ID: LPIDOC-26-1991 Version: 5.0 26/04/2020 Page 1 Copyright © 2015 LPI

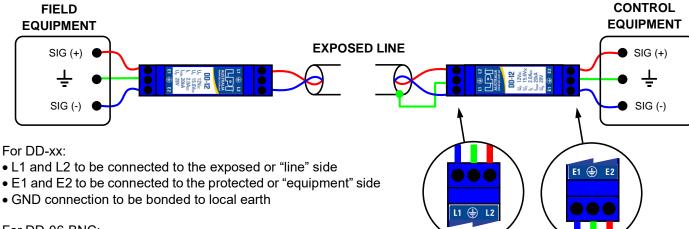


TECHNICAL DATA SHEET

Application

	DD-06	DD-06- BNC	DD-12	DD-24	DD-48	DD-1T
RS-232				✓		
RS-422	✓					
RS-485			✓			
Fire Alarm Panels				✓		
Security Systems			✓	✓		
Process Control loops				✓		
C-BUS					✓	
Analogue telephone line						✓
Digital telephone line						✓
CCTV		✓				

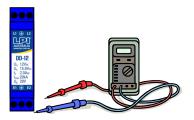
Installation



For DD-06-BNC:

- L1 and E1 are connected to the coaxial cable core via BNC connector
- L2 and E2 are connected to the coaxial cable screen via BNC connector
- GND connection to be bonded to local earth

Testing



PASS result is obtained measurements meet the specifications listed in the adjacent tables.

	DD-06, -12, -2448	DD-1T
L1-E1	≤ 0.5 Ω	≤ 10 Ω
L2-E2	≤ 0.5 Ω	≤ 10 Ω
GND-GND	≤ 0.5 Ω	≤ 0.5 Ω
E1-E2	> 1 MΩ	> 1 MΩ
E1-GND	> 1 MΩ	> 1 MΩ
E2-GND	> 1 MΩ	> 1 MΩ

	DD-06-BNC
CORE (L) - CORE (E)	≤ 0.5 Ω
SCREEN (L) - SCREEN (E)	≤ 0.5 Ω
GND-GND	≤ 0.5 Ω
CORE (E) - SCREEN (E)	> 1 MΩ
CORE (E) - GND	> 1 MΩ
SCREEN (E) - GND	> 1 MΩ

EQUIPMENT SIDE

Head Office Postal Web

49 Patriarch Drive, Huntingfield Tasmania, Australia 7055 PO Box 379 Kingston, Tasmania, Australia 7051 www.lpi.com.au

Phone Facsimile Email

LINE SIDE

+ 61 3 6281 2475 +61362291900 info@lpi.com.au